





FEATURES

- Single Piece Construction; No Welds, No Oil
- 100% Stainless Steel Isolation for Harsh Chemical Measurement
- Low Cost
- 14-Bit Digital Output or Analog

MSP100 Pressure Transducer

SPECIFICATIONS

- Analog and 14-Bit Digital Output Available
- Small Size
- Low Cost
- 316L Stainless Steel or 17-4PH

The MSP100 pressure transducer provides stainless steel media compatibility in a low cost, small profile solution. This sensor has no silicone gel or polymeric media isolation methods to fail in contact with water or other harsh chemicals. Pressure connections are provided via an o-ring seal. The device is available in both analog and 14-bit digital output with a port material of either 316L SS or 17-4PH. Additional custom port options available to meet your application needs. The small size vs. performance and media compatibility are provided through solid-state technology.

APPLICATIONS

- Beverage Dispensing Systems
- Water Pressure or Flow Monitor
- Medical Equipment
- Industrial Equipment/Hydraulics
- Tank Level Measurement
- Manifold Pressure

STANDARD RANGES

Range	psig
0 to 100	•
0 to 150	•
0 to 250	•
0 to 500	•

PERFORMANCE SPECIFICATIONS (ANALOG, OUTPUT SIGNAL "2")

Ambient Temperature: 25°C (unless otherwise specified)

PARAMETERS	MIN	TYP	MAX	UNITS	NOTES		
Supply Voltage	4.75	5.00	5.25	Vdc			
Zero Offset	-2		2	mV	Ratiometric		
Span	98	100	102	mV	Ratiometric		
Current Consumption			2	mA			
Proof Pressure	1.5X			Rated			
Burst Pressure	3X			Rated			
Endurance	1E+6			0~FS Cycles			
Accuracy	-0.5	±0.2	0.5	%Span	RSS of BFSL: Linearity, Hysteresis, Repeatability		
Long Term Stability		0.25		%Span			
Minimum Resistance between Transducer and Body	50			MΩ	@250Vdc		
Thermal Zero Shift	-2.0		2.0	%Span	Reference to 25°C over Compensated Temperature		
Thermal Span Shift	-2.0		2.0	%Span	Reference to 25°C over Compensated Temperature		
Compensation Temperature	0		45	°C			
Operating Temperature	0		55	°C			
Response Time (10% to 90%)		0.1		mS			
Vibration	±20g MIL-STD-810C, Procedure 514.2, Figure 514.2-2, Curve L						
Shock	50g, 11 msec half sine shock per mil standard 202F. Method 213B, Condition A						

For custom configurations, consult factory.

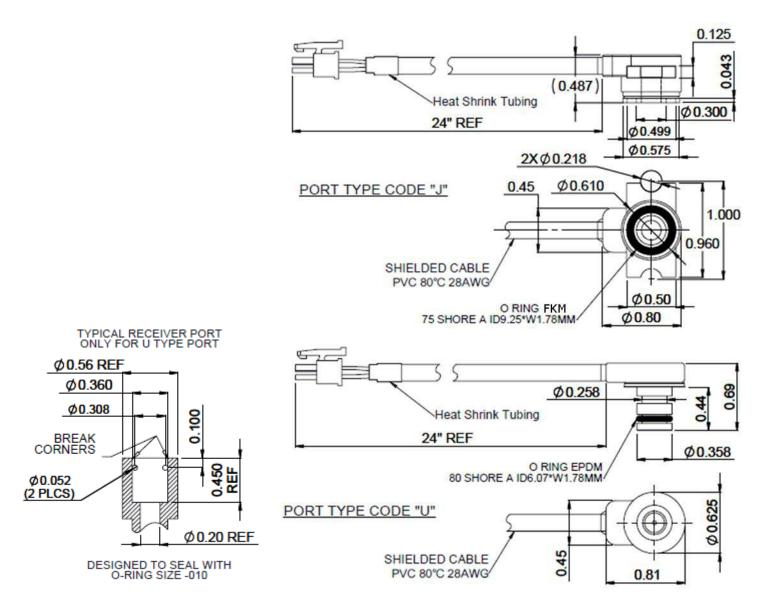
PERFORMANCE SPECIFICATIONS (DIGITAL, OUTPUT SIGNAL "J" OR "S")

Ambient Temperature: 25°C (unless otherwise specified)

PARAMETERS	MIN	ТҮР	МАХ	UNITS	NOTES		
Supply Voltage	2.7		5.0	Vdc			
Output at Zero Pressure	720	1000	1280	Count			
Output at FS Pressure	14,720	15,000	15,280	Count			
Current Consumption			3	mA			
Proof Pressure	1.5X			Rated			
Burst Pressure	3X			Rated			
Endurance	1E+6			0~FS Cycles			
Accuracy	-0.5		0.5	%Span	RSS of BFSL: Linearity, Hysteresis, Repeatability		
A/D Resolution		14		Bit			
Operating Temperature	0		55	°C	@250Vdc		
Operating Temperature Output	512		1075	Count			
Temperature Accuracy	-3		3	°C	Pressure Port Temperature		
Thermal Zero Shift	-2.0		2.0	%F.S.	Reference to 25°C over Compensated Temperature		
Thermal Span Shift	-2.0		2.0	%F.S.	Reference to 25°C over Compensated Temperature		
Compensated Temperature	0		45	°C			
Response Time (10% to 90%)			3	mS @ 4MHz	Without Sleep Mode		
Response Time (10% to 90%)			8.4	mS @ 4MHz	With Sleep Mode		
Vibration	±20g MIL-STI	±20g MIL-STD-810C, Procedure 514.2, Figure 514.2-2, Curve L					
Shock	50g, 11 msec	50g, 11 msec half sine shock per mil standard 202F. Method 213B, Condition A					

For custom configurations, consult factory.

DIMENSIONS

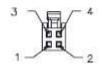


WIRING

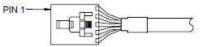
PCB Mount

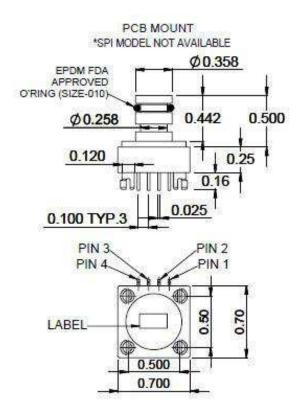
Analog mV Output Wiring									
Connection	PIN 1	PIN 2	PIN 3	PIN 4	4 F				
Molex 4pin Connector PCB Mount	+SUPPLY	+OUTPUT	-OUTPUT	-SUPPLY	HC Pli				
	Digital I ² C	Output Wiring							
Connection	PIN 1	PIN 2	PIN 3	PIN 4					
Molex 4pin Connector PCB Mount	VDD	GND	SDA	SCL					
	Digital SP	I Output Wiring							
Connection	PIN 1	PIN 2	PIN 3	PIN 4	PIN5				
Molex 5pin Connector	VDD	GND	SDA	SCLK	SS				

4 PINS MOLEX CONNECTOR HOUSING:MOLEX 430-25-040 PIN:MOLEX 430-30-004



5 PINS MOLEX CONNECTOR HOUSING:MOLEX 50-57-9405 PIN:MOLEX 16-02-0082



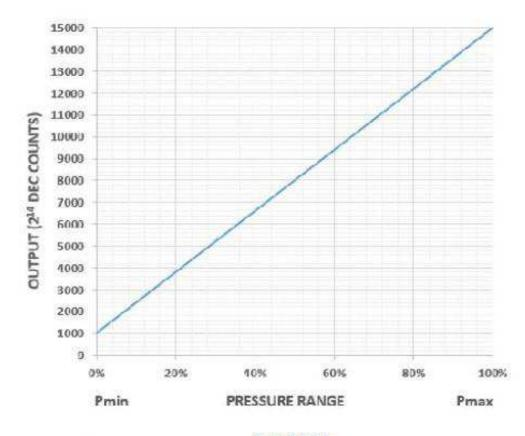


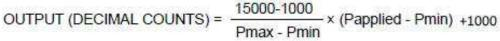
SENSOR SOLUTIONS ///MSP100

SENSOR OUTPUT

SENSOR OUTPUT AT SIGNIFICANT PERCENTAGES

% OUTPUT	DIGITAL COUNTS (DECIMAL)	DIGITAL COUNTS (HEX)				
0%	1000	0 × 3E8				
5%	1700	0 × 6A4				
10%	2400	0× 960				
50%	8000	0 × 1F40				
90%	13600	0 × 3520				
95%	14300	0 × 37DC				
100%	15000	0 × 3A98				

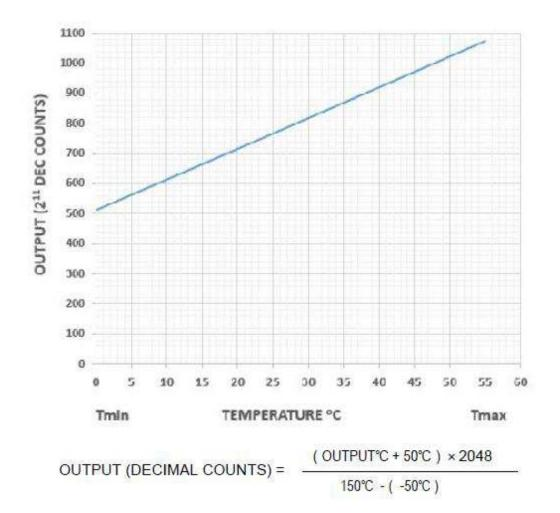




TEMPERATURE OUTPUT

OUTPUT °C	DIGITAL COUNTS (DECIMAL)	DIGITAL COUNTS (HEX)
0	512	0 × 200
10	614	1 × 266
25	767	2 × 2FF
40	921	3 × 399
55	1075	4 × 433

TEMPERATURE OUTPUT



OUTPUT SIGNAL

Code	Output Signal	Supply Voltage (V)
2	0 – 100mV	5 ± 0.25
J	I ² C	2.7 – 5.0
S	SPI	2.7 – 5.0

ORDERING INFORMATION

MS1	J	1	-	0	00	0	0	J	-	100P	G
Model	Output Signal	Connection Type	-	Port Material	00	Sleep Mode (Digital Only)	Address for I ² C (Digital Only)	Port Type	-	Pressure Range	Pressure Type
MS1	2 = 0 - 100mV J = I ² C S = SPI	 1 = Cable 2 ft with Molex Connector A = PCB Mount (If SPI, PCB Mount not available) 	-	0 = 316L SS 1 = 17-4PH	00	0 = Without Sleep Mode 1 = With Sleep Mode (If Analog, use "0")	0 = 0x28H 1 = 0x36H 2 = 0x46H 3 = 0x48H 4 = 0x51H (If Analog or SPI, use "0")	J = O-Ring Face Seal U = O-Ring Radial Seal	-	100P 150P 250P 500P	G = Gauge

NORTH AMERICA

Measurement Specialties, Inc., a TE Connectivity Company 45738 Northport Loop West Fremont, CA 94538 Tel: 1-800-767-1888 Fax: 1-510-498-1578 Sales: pfg.cs.amer@meas-spec.com

EUROPE

MEAS France SAS, a TE Connectivity Company 26 Rue des Dames 78340 Les Clayes-sous-Bois, France Tel: +33 (0) 130 79 33 00 Fax: +33 (0) 134 81 03 59 Sales: pfg.cs.emea@meas-spec.com

ASIA

Measurement Specialties (China), Ltd., a TE Connectivity Company No. 26 Langshan Road Shenzhen High-Tech Park (North) Nanshan District, Shenzhen 518057 China Tel: +86 755 3330 5088 Fax: +86 755 3330 5099 Sales: pfg.cs.asia@meas-spec.com

TE.com/sensorsolutions

Measurement Specialties, Inc., a TE Connectivity company.

Measurement Specialties, TE Connectivity, TE Connectivity (logo) and EVERY CONNECTION COUNTS are trademarks. All other logos, products and/or company names referred to herein might be trademarks of their respective owners.

The information given herein, including drawings, illustrations and schematics which are intended for illustration purposes only, is believed to be reliable. However, TE Connectivity makes no warranties as to its accuracy or completeness and disclaims any liability in connection with its use. TE Connectivity's obligations shall only be as set forth in TE Connectivity's Standard Terms and Conditions of Sale for this product and in no case will TE Connectivity be liable for any incidental, indirect or consequential damages arising out of the sale, resale, use or misuse of the product. Users of TE Connectivity products should make their own evaluation to determine the suitability of each such product for the specific application.

© 2015 TE Connectivity Ltd. family of companies All Rights Reserved.