MULTI-BEAM XLE POWER CONNECTORS



TE Connectivity's MULTI-BEAM XLE connectors are the latest addition to the MULTI-BEAM XL power connector product family. MULTI-BEAM XLE connectors feature a new 3-beam contact, made from a thicker (higher) conductivity material than the original single-beam or 4-beam designs. The new 3-beam design allows for a greater angular mis-alignment between mating connectors and offers a lower mating force.

In addition, MULTI-BEAM XLE connectors offer a slimmer housing design that reduces the overall PCB footprint and has the option of using a low power contact—the industry proven Universal Power Module (UPM) contact. The new contact and housing design allows more power in the same footprint—over 40% more current in the same space. MULTI-BEAM XLE connectors are as modular as the original MULTI-BEAM XL connectors in that they can be designed to fit specific customer needs. MULTI-BEAM XLE connectors are also available as pre-assembled cable assemblies.

Applications

- Modular hot-swappable power supplies
- 1U / 2U servers
- High-end computer & telecommunications equipment
- Power distribution circuit boards
- Power distribution cable assemblies



Electrical

- Current carrying capacity:
 - 43 Amp high power contact (over 40% increase compared to MULTI-BEAM XL product)
 - 20 Amp low power contact (occupies 50% pcb space than MULTI-BEAM XL power contact)
- Contact resistance: 0.7 milliohm per contact at rated current

Mechanical

- Mis-alignment / gatherability: +/- 2mm radial misalignment
- Mating Force:
 - High Power: 5N max. per contact
 - Low Power: 2N max. per contact
 - Signal: 1.7N max. per contact

Product Dimensions

- Overall housing envelope dimensions similar to MULTI-BEAM XL connectors
- Length expandable depending on number of contacts
- Depth: 0.930" [23.6mm]
- Height at mating face: 0.574" [14.6mm]

Contact Spacing

- High power:
 - 0.300" [7.62mm] up to 300 VAC
 - 0.250" [6.35mm] up to 150 VDC
 - 0.200" [5.08mm] for connection to same voltage
- Low power: 0.115" [2.92mm] up to 300 VDC applications (in groups of 2 contacts)
- Signal: 0.100" [2.54mm] grid

Application Tooling

- Right angle plugs: Flat-rock seating tools (no unique tools required)
- Right angle receptacles: Flat-rock seating tools (no unique tools required)
- Vertical plugs: Contact TE for required seating tools
- Vertical receptacles: Flat-rock seating tools (no unique tools required)



Features

- Two hot-pluggable power contacts to choose from:
 - 50 Amp high power contact
 - 20 Amp low power contact
- Over 40% lower mating force than original MULTI-BEAM XL connectors
- Over 40% more current in the same overall PCB space
- Low-wear contact design passes Telcordia environmental exposure requirements
- New design allows more angular mis-alignment

Material

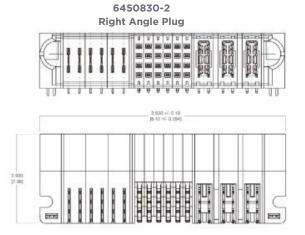
All materials meet RoHS requirements.

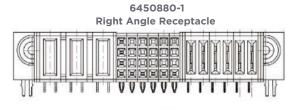
Technical Documents

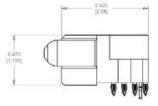
- Product Specification: 108-2292
- Application Specification: 114-13036

Part Numbers

art Nambers







Part Numbers

Mating Part Numbers

Available Configurations	Right Angle Plugs	Vertical Plugs	Overall Length of Plug	Right Angle Receptacle	Vertical Receptacle
1P/24S/1P		6450820-1	1.1715"	6450870-2	
			[43.56mm]		
2LP/8S/2LP	6450830-1		1.175"		6450860-1
			[29.84mm]		
6LP/24S/3P	6450830-2		2.555"	6450880-1	6450850-2
			[64.89mm]		
2P/32S/2LP	6450830-4		2.020'	6450870-1	
			[51.30mm]		
2P/24S/2P	6450830-5		2.040"	6450870-3	
			[51.81mm]		
32S/4LP	6450831-1		1.750"	6450871-1	
			[44.45mm]		
12P/48S/8LP	6450840-3		5.600"	6450880-4	6450860-3
			[142.24mm]		
4ACP/48S/12HDP	6450840-4	6450810-1	5.390"	6450880-3	6450860-2
			[136.90mm]		

Configuration Description

ACP	Р	LP	S
.300" [7.62mm]	0.250" [6.35mm]	0.150" [3.81mm]	0.100" [2.54mm]
spacing	spacing	spacing	spacing
300 Volts	200 Volts	200 Volts	60 Volts

ACP indicates the high power contact on 300 VAC spacing.

P indicates the high power contact on 200 VDC spacing.

LP indicates the low power contact on 200 VDC spacing.

S indicates the signal contact on 200 VDC spacing.

For More Information

www.te.com

TE Technical Support Center

USA: +1 (800) 522-6752 Canada: +1 (905) 475-6222 Mexico: +52 (0) 55-1106-0800 Latin/S. America: +54 (0) 11-4733-2200 Germany: +49 (0) 6251-133-1999 UK: +44 (0) 800-267666 France: +33 (0) 1-3420-8686 Netherlands: +31 (0) 73-6246-999 +86 (0) 400-820-6015 China:

te.com

© 2015 TE Connectivity Ltd. family of companies. All Rights Reserved.

MULTI-BEAM XL, TE Connectivity, TE Connectivity (logo) and Every Connection Counts are trademarks.

2-1773449-4 DND 09/2015

While TE has made every reasonable effort to ensure the accuracy of the information in this brochure, TE does not guarantee that it is error-free, nor does TE make any other representation, warranty or guarantee that the information is accurate, correct, reliable or current reserves the right to make any adjustments to the information contained herein at any time without notice. TE expressly disclaims all implied warranties regarding the information contained herein, including, but not limited to, any implied warranties of merchantability or fitness for a particular purpose. The dimensions in this catalog are for reference purposes only and are subject to change without notice. Specifications are subject to change without notice. Consult TE for the latest dimensions and design repositions.

